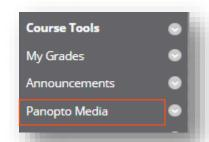
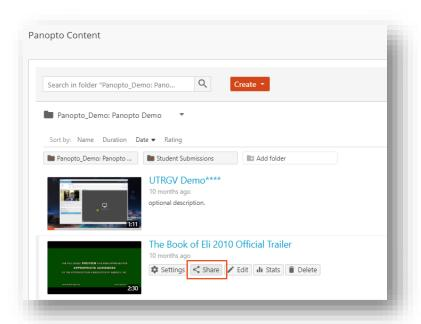
SHARING A VIDEO INTO ANOTHER CLASS

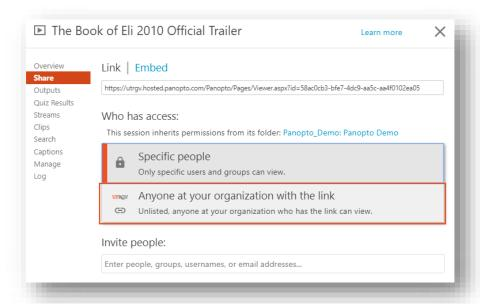
1. Access **Panopto Media** from the course where the video was originally stored or recorded.



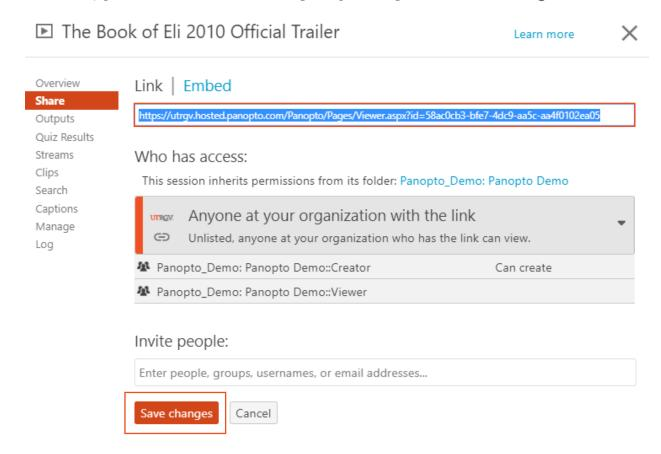
2. Hover over the video and click on the "Share" button.



 Under Who has access, change the permissions to "Anyone at your organization with the link"



4. Copy the link and save the changes by clicking on the "Save changes" button.



5. Paste the link into a content area or web link in the Blackboard course where you want to share the video.

Brownsville Campus

Office: Casa Bella (BCASA) 613 Office: Education Complex (EDUC) 2.202 Phone: 956-882-6792 Fax: 956-882-6751

Edinburg Campus

Phone: 956-665-5327

Fax: 956-665-5276

